
NEW RENAULT TRAFIC

14th February 2023

TRAFIC

the van designed around you

New Renault Trafic has been redesigned to bring maximum efficiency and personalisation to your journey. With the choice from 2 lengths, 2 roof heights and panel van or crew van versions, the New Trafic range allows for customisation to find the right van for your day-to-day needs. The redesign of New Trafic has optimised storage space and comfort throughout the cabin, enhancing the mobile office and connectivity features, making every journey with New Trafic more enjoyable and efficient. 10 new advanced driver assistance systems up to 4.15m load length





up to 1166kg payload up to 2.5t towing capacity

84 litres of

cabin storage

up to 8.9m³ load volume





elegant functionality on the road



Dynamic and elegant, the exterior design of the New Renault Trafic is above all functional. The new C-shaped LED headlights and 30% larger electric-folding door mirrors bring a stylish look to the front of New Trafic, while also providing greater visibility. The ergonomic load area allows you to maximise storage and makes it more convenient than ever to transfer cargo. Emphasising the elegance of New Trafic, the 17" alloy wheels make a statement on the road and reflect the attention brought to even the smallest of details.





- up to 4.15m of load length thanks to the load-through bulkhead located underneath the passenger seat
 up to 8.9m³ of load volume
 the load area includes up to 18 anchorage points and 2 LED lights

optimised load area



With its class-leading load length of 4.15m* using the load-through bulkhead under the passenger seat, and its capacity of towing up to 2.5 tonnes, nothing can stop the New Renault Trafic. The ergonomically designed load area offers of up to 8.9m3 of volume, along with two LED lights as well as the 18 anchorage points* to maximise convenience.

*in L2 version.







- Mobile office: middle passenger seat folds down to present laptop and clipboard storage. Cabin also offers 84 litres of storage including 3 litre glovebox
- 2. wireless smartphone charger
- smartphone integration via AndroidAuto™ or Apple CarPlay™
- 4. mobile office: middle passenger seat folds down to present laptop and clipboard storage

premium and spacious cabin

The completely redesigned interior on New Trafic brings some of the best features of the Renault Car range to the cabin, delivering a highly premium feel. A brand-new dashboard with chrome inserts and the 4.2" colour display on the instrument panel bring a true feel of quality to New Trafic, along with the 84 litres of convenient storage solutions. Enjoy your journey from start to finish with the new 8" EASY LINK multimedia system and stay connected through the smartphone integration brought by Android Auto or Apple CarPlay, all while charging your device on the new wireless smartphone charger.


*depending on versions.

Android Auto™ is a trademark of Google Inc. Apple CarPlay™ is a trademark of Apple Inc. Dashboard compartment covers are not available on right-hand drive vehicles.









driving made simple

Drive with complete peace of mind, New Trafic will make your journeys safer. A range of advanced driver assistance systems⁽¹⁾ and safety devices allow you to travel with confidence.

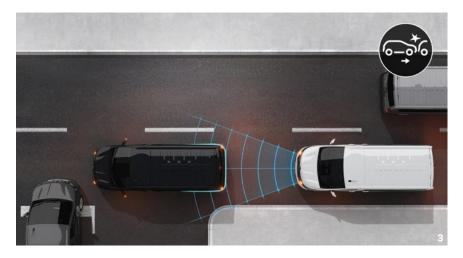
1. The 360° parking sensors


Front, rear and side sensors warn you of objects using an audible and visual signal. You no longer need to worry about damaging your bodywork (Optional).


2. Blind Spot Warning

This system warns the driver of vehicles in their blind spot and helps avoid collisions when manoeuvring. The driver is alerted by an LED light being activated in the corresponding door mirror (Optional).

(1) It is your responsibility to stay alert, drive safely and be in control of the vehicle at all times. Driver assist features have speed and other limitations and should not be relied on. For more information, please refer to the owner's manual or contact your local dealer.







an ever safer road

3. Active Emergency Braking System

This system is able to detect both moving and stationary vehicles. The driver is warned via a visual and audible alert, if the driver doesn't brake or doesn't brake hard enough the system supports with braking (Standard from Sport).

4. Adaptive Cruise Control

This allows you to maintain a safe distance from the vehicle in front. The system applies the brakes when this distance is too short and then accelerates once the road is clear again (Optional).

5. Lane Departure Warning

This system alerts the driver if they cross the central reservation line involuntarily (Standard from Sport+).

colours







Glacier White(1)



Cumulus Blue^{(1) (3)}





Magma Red^{(1) (3)}



Highland Grey⁽²⁾



Slate Grey⁽²⁾





	Glacier White 369	Magma Red NNS	Urban Grey KPW	Cumulus Blue RQU	Black D68	Highland Grey KQA	Slate Grey KNA	Carmin Red NPF
Business	-				ο	0	0	0
Business+				-	0	0	0	0
Sport				-	0	0	0	0
Sport+				-				-

■:standard. o:optional.


Black⁽²⁾

Carmin Red⁽²⁾

upholstery



'Kompo' upholstery



'Java' upholstery

wheels



■:standard. o:optional.



16" 'Siras' wheel trim



17" 'Avens' alloy wheels

17'' 'Avens' diamond cut alloy wheels

	Panel vans/Crew vans			
-	Business	Business+	Sport	Sport+
16" 'Siras' with large wheel stylers		•	-	-
17" 'Avens' alloy wheels	-	-	•	-
17" 'Avens' diamond cut alloy wheels	-	-	-	

■:standard. o:optional.

tyres

Type of tyres		Summer				
Tyre/wheel size	215/65 R16	205/65 R16	205/65 R16	215/60 R17	215/65 R16	
Make	Goodyear EfficientGrip Cargo	Goodyear EfficientGrip Cargo	Bridgestone Duravis R660	Goodyear EfficientGrip Cargo	Continental VanContact 4Season	
Fuel efficiency class	В	В	В	В	С	
Wet grip class	А	А	A	А	А	
Exterior noise (dB)	70 dBA AT 50 mph 63.9 dBA AT 30 mph	69 dBA AT 50 mph 61.9 dBA AT 30 mph	72 dBA AT 50 mph 67 dBA AT 30 mph	69 dBA AT 50 mph 62.7 dBA AT 30 mph	73 dBA AT 50 mph 67.1 dBA AT 30 mph	

Business



image shown is left-hand drive.

technology

- DAB radio with Bluetooth connectivity, USB socket and AUX input
- · 3.5" monochrome TFT driver information display
- key 3 button folding with selective opening
- · 12v power socket (front)
- 12v power socket in load area
- 6 speed gearbox with gear shift indicator
- ECO mode button

interior

- driver's seat with armrest height adjustable, lumbar adjustment
- · 'Kompo' upholstery
- electric front windows driver's side 'one touch' descending
- interior cabin lighting
- steering wheel reach and rake adjustment
- dashboard with geometric grain
- front passenger bench seat
- closed glove box

exterior

- full LED headlights with C-shaped DRL
- 16" steel wheel trims
- $\cdot\,$ door mirrors heated with electric adjustment
- and external temperature sensor
- left side loading door unglazed
- rear doors unglazed, 180°
- 80-litre fuel tank
- 20-litre AdBlue tank
- spare wheel with anti-theft spare wheel holder
 roof bar fixings
- roor but fixings
- safety and security
- · cruise control and speed limiter
- ESC (Electronic Stability Control) with Hill Start
 Assist and Grip Xtend
- anchorage points: 16 for Short wheel base (SWB) and 18 for Long wheel Base (LWB) weight allowed
- per anchorage ring: approximately 500kg
- airbag driver
- full steel bulkhead
- \cdot seatbelt reminder driver and passenger



16" 'Siras' wheels





seatbelts - 3 point height-adjustable seatbelts

- with pretensioners and load limiters
- deadlocking
- · ABS with EBD (Electronic Brake force Distribution)
- remote central locking
- electronic immobiliser
- 4 disc brakes

crew van adds:

- · 2nd row of 3 passenger bench seat
- glazed bulkhead
- · left and right side loading doors glazed
- front passenger bench seat with underseat

storage

· interior side panels up to windows



Business+ (in addition to Business)



image shown is left-hand drive.

Bluetooth and USB ports

- not available on Crew Vans)

· EASY LINK display with 8" touchscreen, DAB radio,

smartphone integration with Android Auto[™] and

mobile office (fold down middle passenger seat,

· passenger bench seat with underseat storage

with detachable A4 clipboard and laptop storage

 \cdot manual air conditioning with pollen filter

technology

interior

. Apple CarPlay™

exterior

 body coloured door rail and rear tail light column with chrome grille

safety and security

- \cdot full steel bulkhead with load-through facility
- (not available on Crew Vans)
- wide view mirror (blind spot mirror in passenger sunvisor)
- rear parking sensors



16" 'Siras' wheels



Kompo



Sport (in addition to Business+)



image shown is left-hand drive. dashboard storage is open on right-hand drive.

technology

- EASY LINK navigation with 8" touchscreen, DAB radio, Bluetooth and USB ports
- smartphone integration with Android Auto[™] and Apple CarPlay[™]
- connected navigation services 3 years included: Google search for places of interest, live traffic info and weather
- automatic headlights and rain sensitive front wipers
- · 4.2" colour TFT driver information display

interior

premium dashboard with horizontal grain and chrome styling

· premium faux leather steering wheel

- 'Java' upholstery
- interior LED cabin lighting

exterior

- 17" alloy wheels
- · body coloured front bumper and door mirrors
- door mirrors electric folding

safety and security


- · 'Active Emergency Braking System'
- 'Driver Attention Alert'
- front fog lights

crew van adds:

- 2nd row of 3 passenger seats:
- individual seats with adjustable headrests, ISOFIX (left & right seat), 2 armrests and underseat
- storage
- left and right side loading doors glazed with opening windows



17" 'Avens' alloy wheels



Java



Sport+ (in addition to Sport)



image shown is left-hand drive. dashboard storage is open on right-hand drive.



17" 'Avens' diamond cut alloy wheels



Java



technology

keyless entry

interior · climate control

metallic paint

exterior

safety and security rear parking camera

- 'Lane Departure Warning'
- 'Traffic Sign Recognition'

• 17" alloy wheels with black inserts

body coloured side mouldings

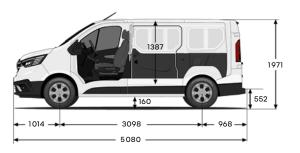
technical specifications

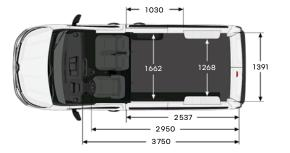
	Blue dCi 130	Blue dCi 150	Blue dCi 150 EDC6	Blue dCi 170	Blue dCi 170 EDC6
Engine capacity/number of cylinders/valves	1997/4/16	1997/4/16	1997/4/16	1997/4/16	1997/4/16
Max. power kW ECC (hp) at rpm	96 (130) at 3 500	110 (150) at 3 500	110 (150) at 3 500	125 (170) at 3 500	125 (170) at 3 500
Max. torque Nm ECC at rpm	320 at 1500	350 at 1500	350 at 1500	380 at 1500	380 at 1500
Type of injection		cor	nmon rail direct injection (2500	bar)	
Fuel and tank volume (L)			diesel - 80		
Adblue® fuel tank volume (1) (L)			24.7		
Emission control standard			Euro 6 d-full		
Gearbox type	manual gearbox	manual gearbox	automatic gearbox dual clutch	manual gearbox	automatic gearbox dual clutch
Number of gears			6		
Maintenance interval			up to 40,000KM/2 years ⁽²⁾		
Performance					
Top speed (kmh)	175	175	177	185	185
0-100kph (s)	14.3	11.6	11.6	13	13
Fuel consumption and emissions ⁽³⁾					
Certification cycle					
Combined fuel consumption (litres/100km)	7.1	7	7	7.2	7.2
CO ² emissions (g/km)	185	186	185	189	192
Steering					
Turning circle between kerbs (m)		short	wheelbase: 12.4 - Long wheelba	se: 13.8	
Turning circle between walls (m)		short	wheelbase: 12.8 - Long wheelba	se: 14.3	
Braking					
ABS with EBD (Electronic brake force distribution)	ostronic brake force distribution) standard				
Front: ventilated disks - Rear: solid disks Ø/width (mm)			296/28 - 280/12		
Тугез					
Tyre/wheel size	standard : 205/65 R16 option : 215/60 R17"		standard : 2 option : 215		

- = not available.. (1) homologation in progress. The actual consumption of fuel and AdBlue depends on the conditions of use of the vehicle, the equipment, the driving style of the driver and the load . (2) an engine consumes oil for lubricating and cooling its moving parts. it is normal to top up the oil once or several times between two changes. (3) WLTP figures shown are for comparability purposes. Actual real-world driving results may vary depending on factors such as weather conditions, driving styles, vehicle load or any accessories fitted after registration. Depending on factors such as weather conditions, driving styles, vehicle load or any accessories fitted after registration. Depending on between two changes. (3) WLTP figures shown are for comparability purposes. Actual real-world driving results may vary depending on factors such as weather conditions, driving styles, vehicle load or any accessories fitted after registration. Depending on factors such as weather conditions, driving styles, vehicle load or any accessories fitted after registration. Depending on factors such as weather conditions, driving styles, consult with local dealer or refer to www.business.renault.co.uk/configurator for more information. (4) WLTP (Worldwide harmonized Light vehicles Test procedures): this new protocol makes it possible to obtain results much closer to those observed during the daily trips carried out than the NEDC protocol.

dimensions

L1H1 Van

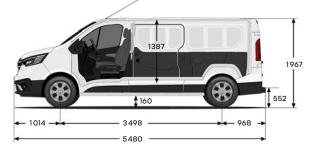


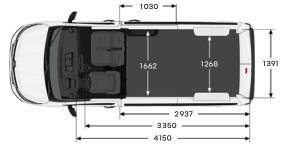






L2H1 Van





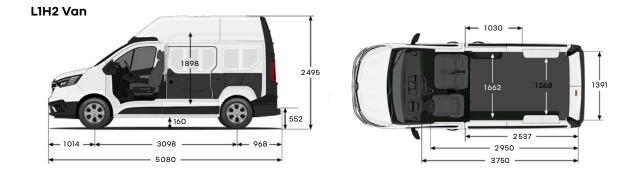




H1 Van dimensions (mm)	L1H1	L2H1
Maximum load volume (m³)	5.8	6.7
Exterior dimensions		
Overall length	5080	5480
Overall width with/without door mirrors	1956/2283	1956/2283
Overall height	1971	1967
Wheelbase length	3 0 9 8	3 4 9 8
Front overhang	1014	1014
Rear overhang	968	968
Loading area		
Width x length of the load-through facility	510 x 222	510 x 222
Loading length on floor	2537	2937
Loading length on floor (including load-through facility)	2950	3350
Loading length on floor (including load-through facility into footwell)	3750	4150
Loading length 400mm from the floor	tbc	2937
Loading area 1m from the floor	tbc	2650
Maximum loading area width	1662	1662
Width between wheel arches	1268	1268
Maximum loading area height	1387	1387
Sliding side door(s)		
Sliding side door entry width 600mm from the floor	907	907
Sliding side door entry 100mm from the floor	1030	1030
Sliding side door entry height	1284	1284

Dimensions H1 van (mm)	LIHI	L2H1
Rear door		
Entry width 70mm from the floor	1391	1391
Entry height	1320	1320
Loading sill	552	552
Ground clearance	160	160

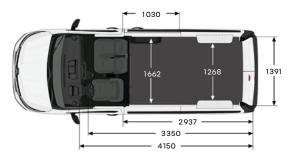
H1 Van weights and loads (kg)	L1	L1H1		
Version	SL28	SL30	LL30	
Gross vehicle weight	2800	2900-3010	3010-3070	
Kerb weight	1783 - 2066	1783 - 2066	1819-2102	
Max payload	1017	1227	1251	
Max load on front axle	1625	1625	1625	
Max load on rear axle	1650	1650	1650	
Max towable weight				
Braked/unbraked Manual	750/2000 - 2500	750/2000-2500	750/2000-2500	
Max towable weight				
Braked/unbraked Auto EDC	750/1900	750/1690 - 1800	750/1630 - 1690	







L2H2 Van







H2 Van dimensions (mm)	L1H2	L2H2
Maximum load volume (m³)	6.7	7.7
Exterior dimensions		
Overall length	5080	5480
Overall width with/without door mirrors	1956/2283	1956/2283
Overall height	2495	2498
Wheelbase length	3 0 9 8	3 4 9 8
Front overhang	1014	1014
Rear overhang	968	968
Loading area		
Width x length of the load-through facility	510 x 222	510 x 222
Loading length on floor	2537	2937
Loading length on floor (including load-through facility)	2950	3350
Loading length on floor (including load-through facility into footwell)	3750	4150
Loading length 400mm from the floor	2 537	2937
Loading area 1m from the floor	2250	2650
Maximum loading area width	1662	1662
Width between wheel arches	1268	1268
Maximum loading area height	1898	1898
Sliding side door(s)		
Sliding side door entry width 600mm from the floor	907	907
Sliding side door entry 100mm from the floor	1030	1030
Sliding side door entry height	1284	1284

Dimensions H2 van (mm)	L1H2	L2H2	
Rear door			
Entry width 70mm from the floor	1391	1391	
Entry height	1820	1820	
Loading sill	552	552	
Ground clearance	160	160	

L1H2	L2H2
SH30	LH30
tbc	tbc
tbc	tbc
tbc	tbc
1625	1625
1650	1650
750/2500	750/2500
	SH30 tbc tbc tbc 1625 1650

Renault PRO+, the specialist brand



You're the expert in your field and at Renault PRO+ we're here to guide you through ours. We're passionate about delivering products and services to move your business forward. So when you choose to partner with Renault PRO+ you can expect:

Specialist network

Renault PRO+ Centres have a dedicated commercial vehicle specialist. So whatever you're seeking advice on, there's always someone to help.

Business Commitment

Come rain or shine, we have a set of commitments in place to help maximise uptime and minimise downtime.

The future today - 100% electric

Renault PRO+ has been building, selling and maintaining electric vans since 2011. So when you're looking to make the switch, you know who to speak to.

A tailored approach

Your vehicles are as unique as your business. That's why we have a programme of conversions to deliver exactly the product you want. From 'off the shelf' conversions to a more bespoke approach. We'll guide you through.

Renault services

5 Year Warranty

Your vehicle is covered by a warranty package for up to 5 years from date of first registration (or 200,00KM whichever comes first). Your Renault Dealer is able to repair or replace without charge, parts that are found to have a material or assembly defect that is recognised by Renault. The paintwork warranty runs for 5 years and the anti-corrosion warranty for 12 years.

For Warranty Terms and Conditions please visit www.renault.ie/warranty

5 Years Renault Assistance

Should you need it, we'll provide emergency roadside repairs or tow you to the nearest Renault Dealer. This service is available 24 hours a day and is provided for 36 months from the date of first registration (200,000km or 5 years whichever comes first). Assistance is provided within the UK & Northern Ireland only at roadside, home and includes national recovery and onward travel. Assistance applies to mechanical or electrical defects which are covered by warranty.

For Renault Assistance and Terms and Conditions please visit www.renault.ie/assistance

LCV Service Plans & Extended Warranties

Renault's LCV Service Plans are the ultimate package to provide care free servicing for your new Renault LCV.

- It really is the hassle free way to take care of your Renault and benefits from;
- Inflation Proof Servicing You know exactly what you'll pay and there are no hidden costs
- Peace of Mind No matter where life takes you, we'll be there in over 5000 workshops across Europe
- Renault Expertise & Quality-Our highly trained technicians know your Renault inside out

The Renault LCV Service Plan contains Renault services inline with the manufacturer's service schedule, plus comes with a complimentary vehicle safety check to ensure your Renault is in the best condition possible.

Renault LCV Extended Warranty enhancements also available. Refer to the Price Guide for more details.

Service Intervals

40,000KM/2 years

Renault Network Services


No-one is better placed than Renault to maintain, fit and repair your Renault, fast. The Renault Minute (maintenance and repair with no appointment necessary) and Renault Rapide Bodycare (bumper scuffs, dings and dents, windscreen, stone chips and interior repairs...) services deliver the highest level of repair and maintenance and offer a full year's guarantee on Original Renault Parts. And don't forget to have a look at our wide range of additional equipment and accessories!

Customer Relations

Renault knows the value of communicating with its customers and we have established effective ways to keep in touch with you. If, after speaking to your local Renault dealership, you are not completely satisfied, please contact the Renault Ireland Customer Relations Team on 1800 771 771[†] (Mon-Fri 8.00am to 6.00pm, Closed on Bank Holidays. Live Chat Mon-Fri 8.00am to 9.00pm). You can also visit our website www.renault.ie or write to us at: Renault Ireland, Hendrick House, NVD Complex, Browns Barn, Baldonnell, Co. Dublin, D24 KH76.

Finance options*

There are a wide variety of ways in which the purchase of a new vehicle can be financed. Renault Finance offers all of them, so whether you're a fleet buyer or private buyer, Renault Finance is ideally placed to tell you which plan or combination of plans best suits your needs and circumstances.



Configure your New Renault Trafic at www.renault.ie

Although every effort has been made to ensure that the information contained within this brochure is as accurate and up to date as possible, Renault Ireland reserves the right to modify its models without notice, including their characteristics, specifications, equipment and accessories. Brochures inevitably become out of date or inaccurate in some respects, in that such characteristics, specifications, equipment or accessories may be changed after the publication date given below and can differ from the descriptions given or the photos displayed. It is therefore necessary to check with your Renault dealer before purchasing any product that the characteristics, specifications, equipment or accessories of the vehicle on order are as advertised.

Publicis - photo credits: M. Hanisch, Prodigious, © Renault Marketing 3D-Commerce, RCD, Pagécran - online only - February 2023.

